

### **Table of Contents**



**Rail Ridership** 

**Bus Ridership** 

**Parking Utilization** 

**Online Ridership Data Portal** 

Note: All percentage changes in this document represent year-over-year changes in ridership, compared to the same time, location, and day type <u>two years ago</u> – to compare back to pre-pandemic ridership data. For more details, see <u>How to Use and Interpret Metro Ridership Data</u>

Bus ridership shown here is from Metro's automatic passenger counters, in both current and baseline months. Rail and parking ridership is from the farebox system.



# **Overall Ridership in June**

#### Ridership is growing gradually on both bus and rail since this spring

Bus ridership still higher than rail

#### Rail

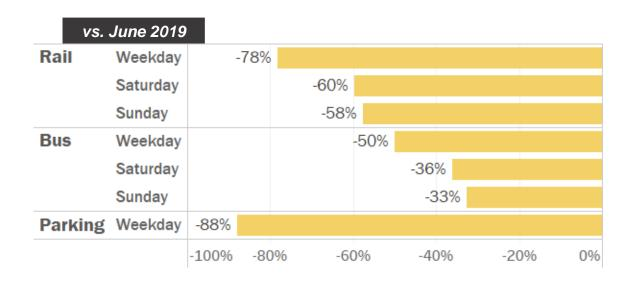
 At 22% of pre-pandemic levels on weekdays, near 40% on weekends

#### Bus

 At 50% of pre-pandemic levels on weekdays, near 75% on weekends

#### Parking

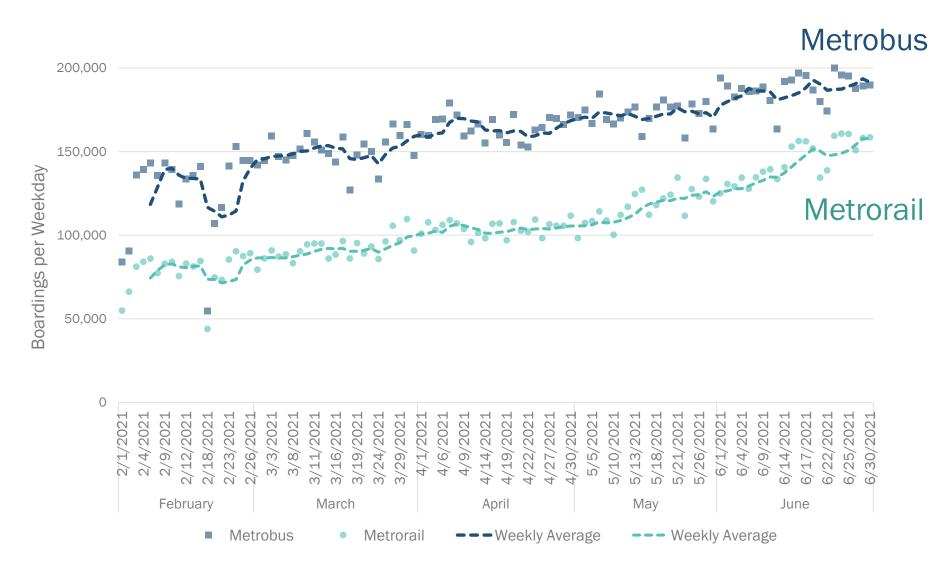
Usage at 12% of pre-pandemic levels



| June 2021<br>Averages | Weekday | Saturday | Sunday |
|-----------------------|---------|----------|--------|
| Rail                  | 144,000 | 113,000  | 78,000 |
| Bus (APC)             | 179,000 | 126,000  | 97,000 |
| Parking               | 5,000   |          |        |



## Ridership Steadily Increasing Since February



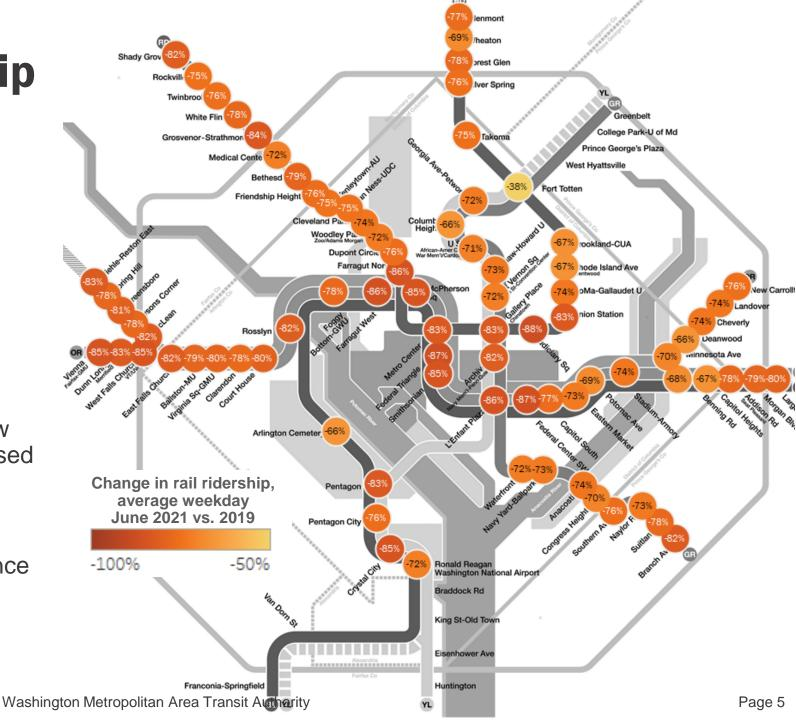


## **Metrorail Ridership**

- Ridership at nearly 20% of prepandemic levels on weekdays
- Stronger ridership retention on weekends – around 40% of prepandemic levels

#### Notes:

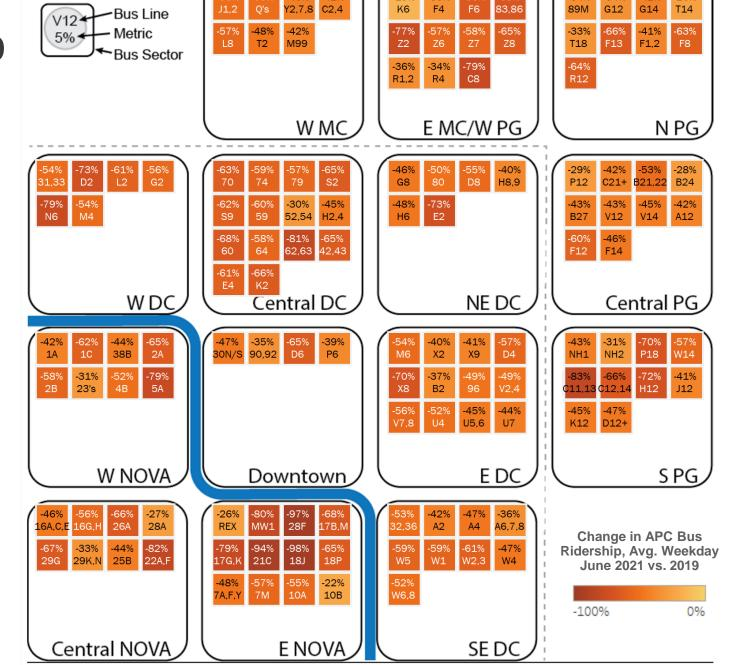
- Six stations on the Blue and Yellow Lines south of National Airport closed in June 2019 for maintenance
- Four stations on the Green and Yellow Lines north of Fort Totten closed in June 2021 for maintenance
- Ridership at Fort Totten and Pentagon impacted by shuttle bus operations in both 2019 and 2021





## **Metrobus Ridership**

- Ridership at 50% of pre-pandemic levels on weekdays
  - Some routes approaching full recovery
- Stronger retention on weekends around 70% of pre-pandemic levels
- Notes:
  - Late-night service began June 6, 2021 over thirty routes extended to 2:00am
  - In June 2021, bus service around 85% of pre-COVID levels on weekdays, 110% on weekends
  - Routes not operating in June 2021 are not shown at right





# **Metro Parking Transactions**

- Parking transactions significantly below pre-pandemic levels
- Most stations down 85%+
- Notes:
  - Fort Totten parking utilization impacted by the closure of four stations on the Green and Yellow lines in 2021 for maintenance
  - Six stations on the Blue and Yellow Lines south of National Airport closed in June 2019 for maintenance

